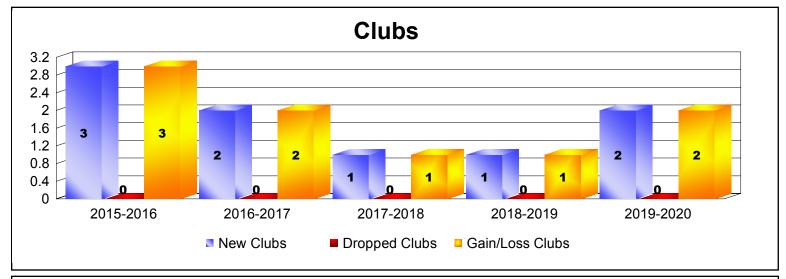
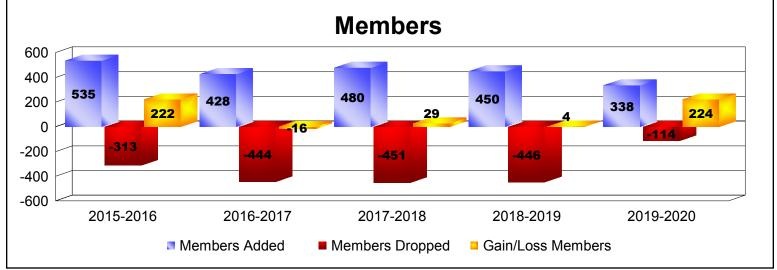
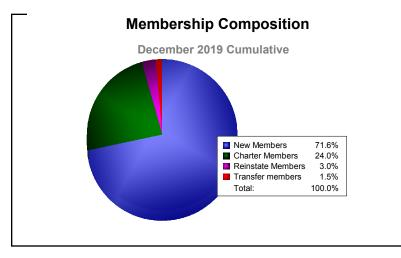
District 300 F

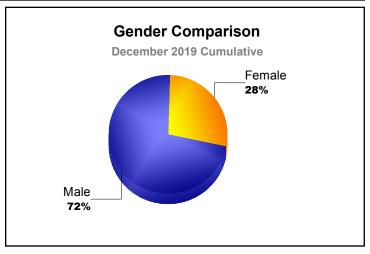
As of December 2019 Cumulative

Year	New Clubs	Dropped Clubs	Gain/ Loss Clubs	New Members	Charter Members	Reinstate Members	Transfer Members	Total Member Added	Total Members Dropped	Gain/ Loss Members
2015-2016	3	0	3	411	93	26	5	535	-313	222
2016-2017	2	0	2	343	62	20	3	428	-444	-16
2017-2018	1	0	1	403	41	28	8	480	-451	29
2018-2019	1	0	1	371	49	19	11	450	-446	4
2019-2020	2	0	2	242	81	10	5	338	-114	224
Average	2	0	2	354	65	21	6	446	-354	93









MBR0065 Page 1 of 1 1/6/2020 4:32:59AM